

# Addressing Transportation Equity in the Safety Goal Area June 11, 2020

**Betsy Harvey** 

**Boston Region Metropolitan Planning Organization** 

# Outline

- Overview of transportation equity scoring proposal
- Proposed safety criteria for evaluating impacts on equity populations
- Application to safety criteria



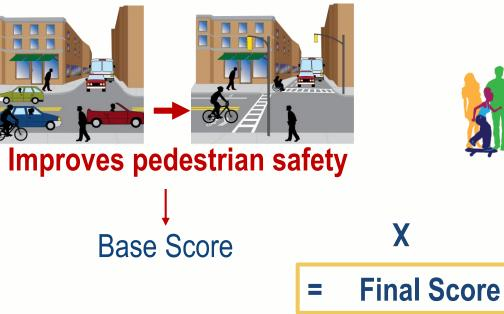
# **Proposed Equity Evaluation Framework**

## Goal: Evaluate project's impacts on equity populations

#### **Evaluate Equity Criteria**

Safety Criteria

Evaluate equity criteria in each goal area



#### Identify Equity Populations in Project Area



Determine the share of the equity population and compare to the regional average

**Equity Multiplier** 

# **Proposed Safety Criteria**

- Crash severity value (equivalent property damage only [EPDO] value)
- Improves bicycle safetyImproves pedestrian safety
- Fatality/serious injury crash rate
- Improves safety of all users

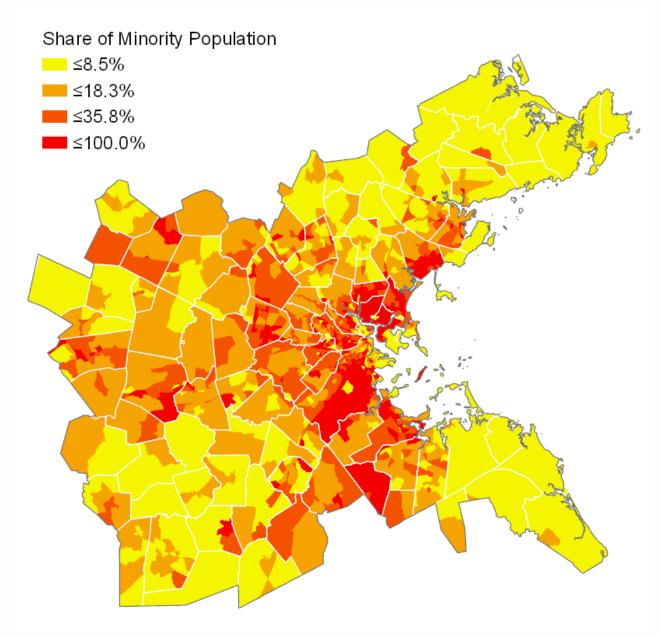
"Improving pedestrian safety is the most important to me... A system that works for pedestrians is a more equitable system."



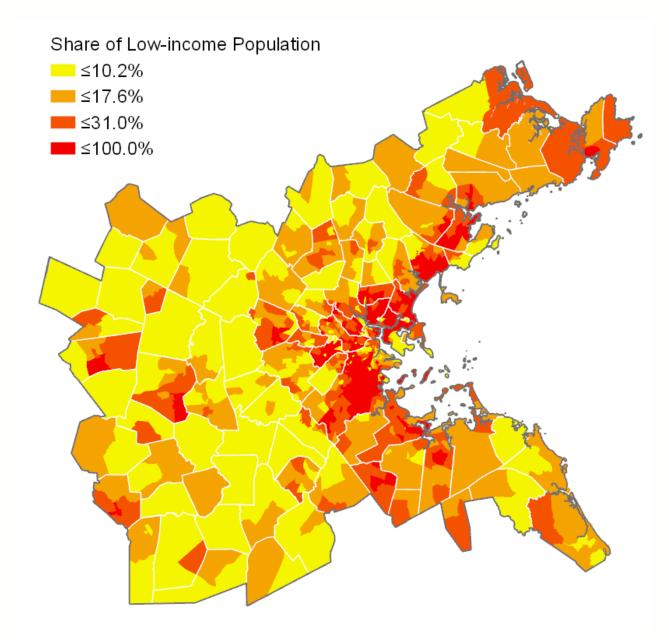
# **Create Equity Index**



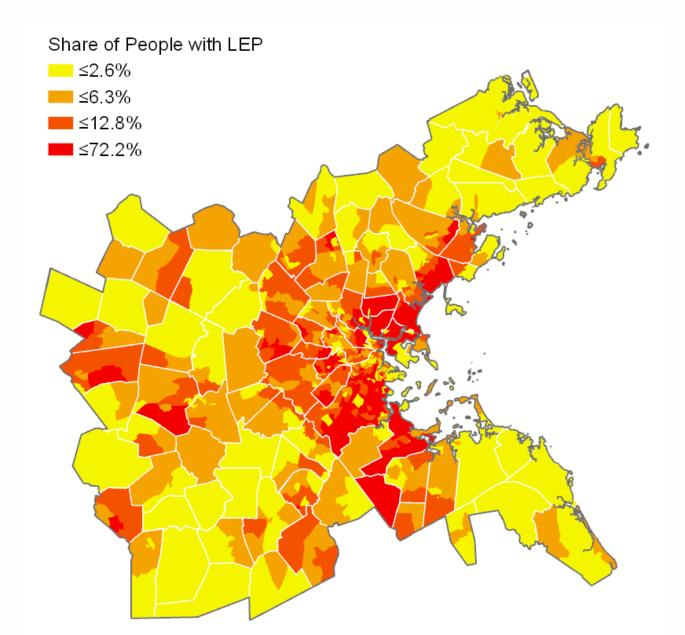
## **Minority Population**



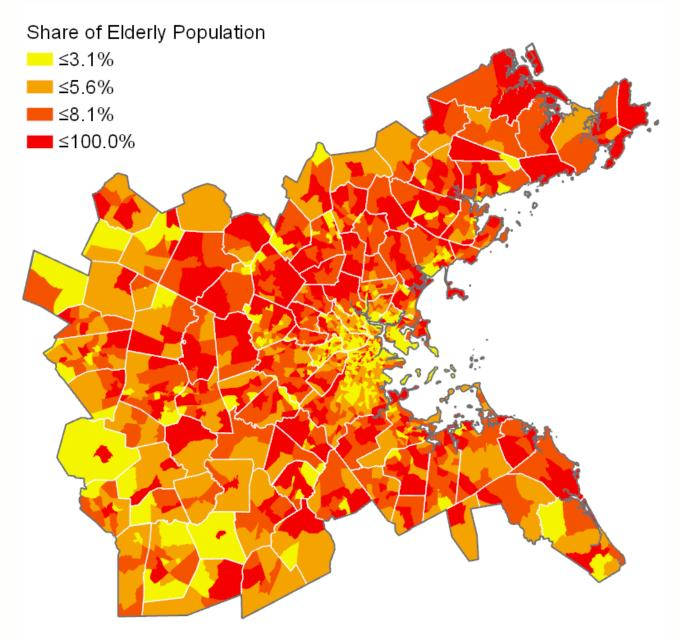
#### **Low-income Population**



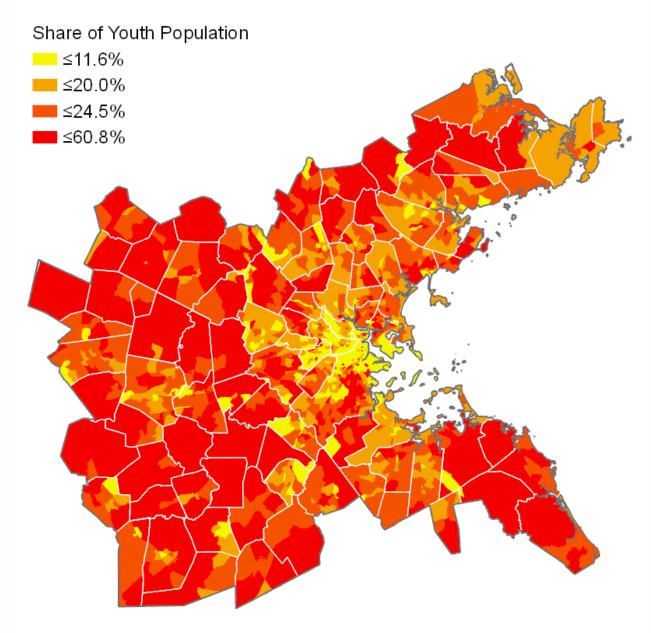
## **People with Limited English Proficiency (LEP)**



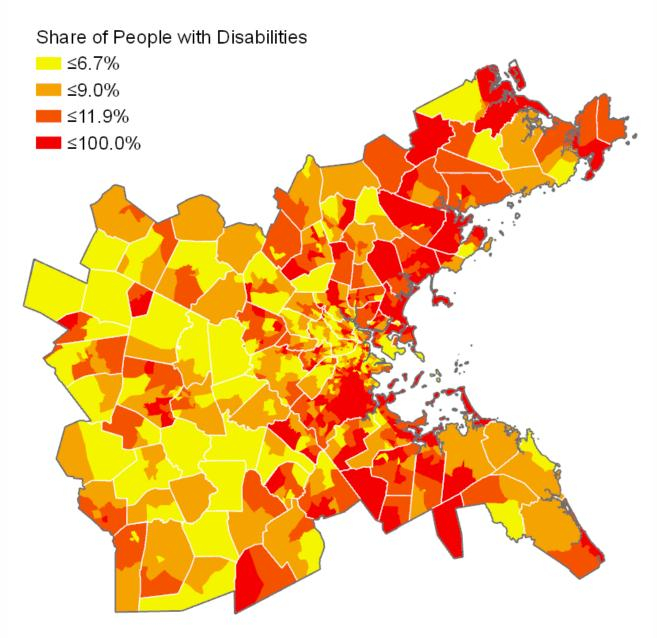
#### **Elderly Population**



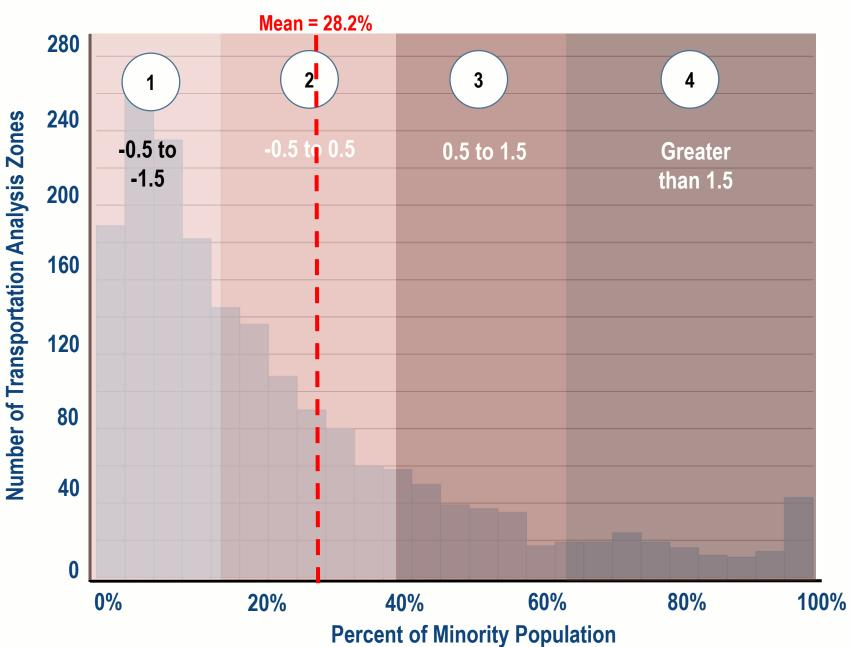
## **Youth Population**



#### **People with Disabilities**



# **Step 1: Create Equity Index**



# **Step 1: Create Equity Index**

## **For Each Project**

Demographic Group	Base Index Points	Population Weight	Maximum Index Points
Minority population	1 through 4	x2	8
Low-income population		x1	4
People with LEP		x1	4
People with disabilities		x0.5	2
Elderly population		x0.5	2
Youth population		x0.5	2
HIGHEST POSSIBLE EQUITY INDEX			22



# Step 2

# **Score Project**



# **Step 2: Score Project**

## **Identify Project's Equity Multiplier**

Project's Equity Index	Project's Equity Multiplier
1 to 5	1.25
6 to 10	1.50
11 to 15	1.75
16 or greater	2.00



# **Step 2: Score Project**

#### Distribution of Equity Multipliers (Projects programmed in federal fiscal years 2017–21)

Equity Multiplier	Number of Projects
1.25	2
1.50	26
1.75	7
2.00	1

# **Step 2: Score Project**

## Hypothetical Project Scores for Safety Criteria

Criteria	Base Score	Multiplier	Final Score
Crash severity value (EPDO)	2	1.5	3
Fatality/serious injury crash rate	1	None	1
Improves safety for all road users	1	None	1
Improves pedestrian safety	3	1.5	4.5
Improves bicyclist safety	2	1.5	3
	9		12.5

# Questions or Feedback?

